SMD RF Manual Tunable Inductor 2614

◆ Operated frequency: 20~290 MHz◆ Q value: 79(no core) , 54(full core)

♦ Inductance tuning range: 156 to 205(nH)

♦ Core material: Aluminum

♦ SRF: 460MHz

◆ Operating temperature: -40 ~+125

♦ Rotation times(min): 100

Features

- SMD package
- High temperature resistance, operating reliably from -40 ~125 and in other harsh environment
- Hermetic microstrip circuit, reliable and stable over temperature and humidity changes.
- High Q value, linear tunable, available in increasing or decreasing inductance value
- Built with advanced multi-layer processing, high consistence and high reliabilit
 -y in manufacturing, contributing to good consistence in tuning resonant circuit
- Anti-interference with non-magnetic core, no interference with other devices
- Small size: 5 x 5 x 2.5 (mm)
- Termination leads: RoHS compliant, tin or gold over copper
- Low cost, high performance

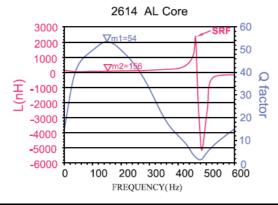
Vantel 261₄

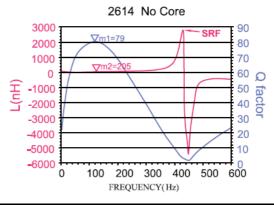
Applications

- Super Regenerative Receiver Module
- RF Impedance Matching
- Tunable Antennas
- Tuning Resonant Circuit
- Tunable Filter
- Phase Shifter
- Phased Array Radar
- MRI(Magnetic Resonance Imaging)
- NMR(Nuclear Magnetic Resonance)
- Crystal Oscillator
- Broadband Antenna

Characteristic

Typical Q and L vs frequency





型号	No core		At L max		At L min		Freq at max	Freq Range	No core SRF	Irms
	L(nH)	Qmin	L(nH)	Qmin	L(nH)	Qmin	Q (MHz)	at 1/2 Qmax	min(MHz)	(A)
2614	205	79	205	79	156	54	140	20~290	460	1.3

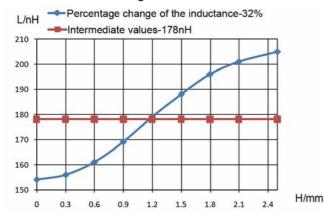
Notes:

1. Operating frequency is based on the half of the maximum Q value.



2614 SMD RF Manual Tunable Inductor Patent product

Inductance VS The height of the core rotation



Notes

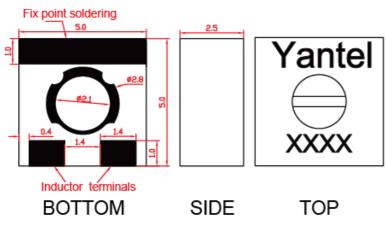
- H represents the height of Al core rotation, H max=2.5mm.
- 2. Inductance changes around the intermediate value.

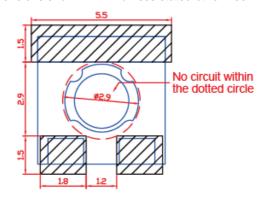
Package Outlines

All dimensions shown in mm unless stated otherwise

Recommended Layout

All dimensions shown in mm unless stated otherwise





Tape and Reel Drawing

