

# SYTFB119MB1S

# 11.9GHz Surface Mount Bandpass Filter

## **Description**

Yantel's surface mount catalog bandpass filters utilize Yantel's low loss temperature stable materials which offer small size and minimal performance variation over temperature. The catalog BPF's are offered in a variety of frequency bands, which offers a drop in solution with highly repeatable performance.

#### **Features**

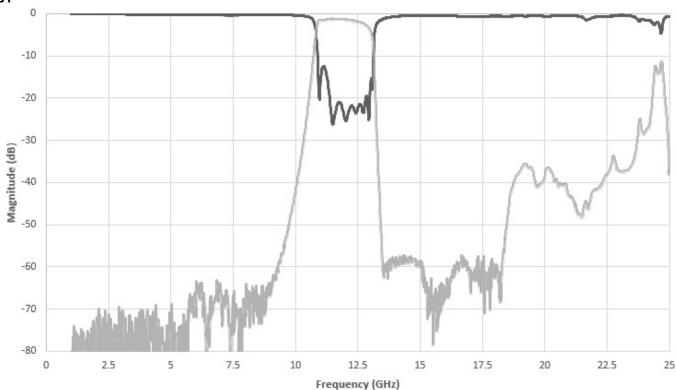
- Small Size
- Fully Shielded Component
- Solder Surface Mount Package
- Moisture Sensitivity Level: MSL1
- Frequency Stable over Temperature
- Operating & Storage Temp: -55°C to +125°C
- Characteristic Impedance: 50Ω

### Specifications\*

Parameter	Frequency Range (GHz)	Min	Тур.	Max
Insertion Loss (dB)	10.95 - 12.75		3.0	3.75
Return Loss (dB)		10	14	
Low Side Rejection (dB)	DC - 9.8	40	45	
High Side Rejection (dB)	13.75 - 20.0	40	45	
CW Input Power** (W)				5
$\theta_{JC} \left( \frac{^{\circ}C}{W} \right)$	15			
Size (L x W x H)	0.450 x 0.200 x 0.098 in 11.43 x 5.0 x 2.49 mm			

<sup>\*</sup>Electrical specifications based on typical probed performance at room temperature. Insertion loss shall vary ±0.5dB over temperature.

## **Typical Measured Performance**



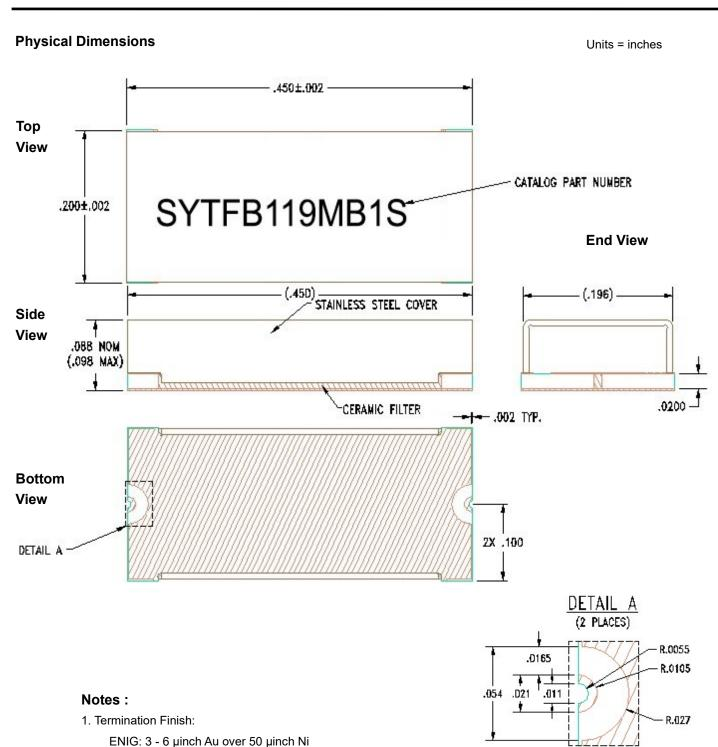
<sup>\*</sup>Typical de-embedded measured performance mounted on a connectorized test fixture. DEB is 0.254mm RO4350B with 50.00hm CPW ground traces going into the ports at room temperature.

<sup>\*\*</sup>Power rating assumes the component will be mounted to a PCB with good thermally conducting ground vias as outlined in the recommended PCB layout that are connected to an adequate heat sink. Max power is based on 125°C base temperature.



# SYTFB119MB1S

11.9GHz Surface Mount Bandpass Filter



### **Tolerances:**

For values with 3 decimal places ±0.001 For values with 4 decimal places ±0.0005

2. Maximum Assembly Process Temperature: 250°C

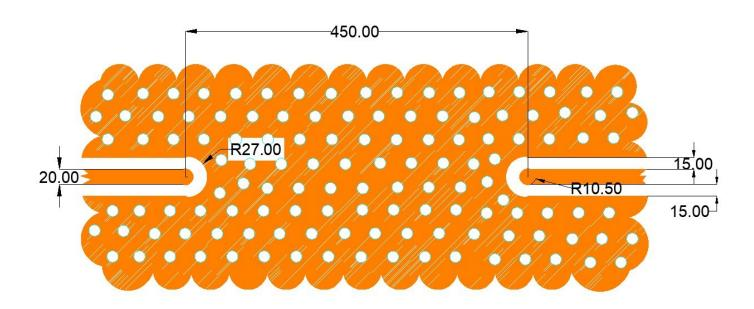


# SYTFB119MB1S

11.9GHz Surface Mount Bandpass Filter

# **Recommended PCB Layout**

Unit =mils





**PWB TOP METAL** 

PWB DRILL

### PCB RECOMMENDED STACKUP

Filter is matched to RF layer stackup seen below

Dimensions are specified below in inches (not to scale)

Board material : RO4350b Board material design dk : 3.66

CPWG : 20mil trace width, 15mil gaps

